## PRODUCT SPECIFICATIONS SC42A Circulating and SR42A Radiant Wood Burning Fireplaces





## FIREBOX DIMENSIONS

Front opening width: 42" Front opening height: 24"

## TECHNICAL INFORMATION

Flue Series (Std.): "SK8" Double Wall Flue Size: 8" Inner; 11" Outer Clearance to Chimney Pipe: 1-1/2" Firestop Framing: 14-1/2" x 14-1/2" Minimum Flue Height: 12' 6" Maximum Flue Height: 90'

Minimum Height with 2 Elbows: 14' 6" Minimum Height with 4 Elbows: 21'

Clearance to Fireplace: 1/2" to sides and back

Minimum Hearth Size: 16" x 48" UL/ULC Design Certified

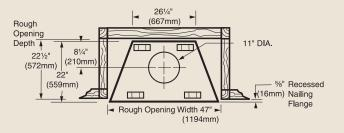
## FIELD INSTALLED ACCESSORIES

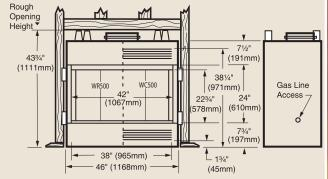
Bi-fold Glass Doors: Brushed Brass, Black, Polished Brass, Pewter

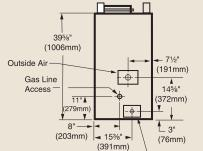
Fan Kit: FK12 (Circulating Fireplaces only)

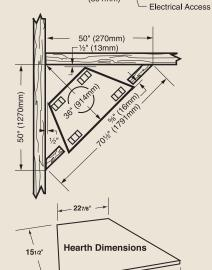
Outside Air Kit: AK-MST\*

**Terminations (Std.):** "SK8" Series RLTSK8, RLTSK8L, PLTSK8, SLTSK8 \*Note: For indoor applications only. Not recommended for outdoor installations.























www.monessenhearth.com

